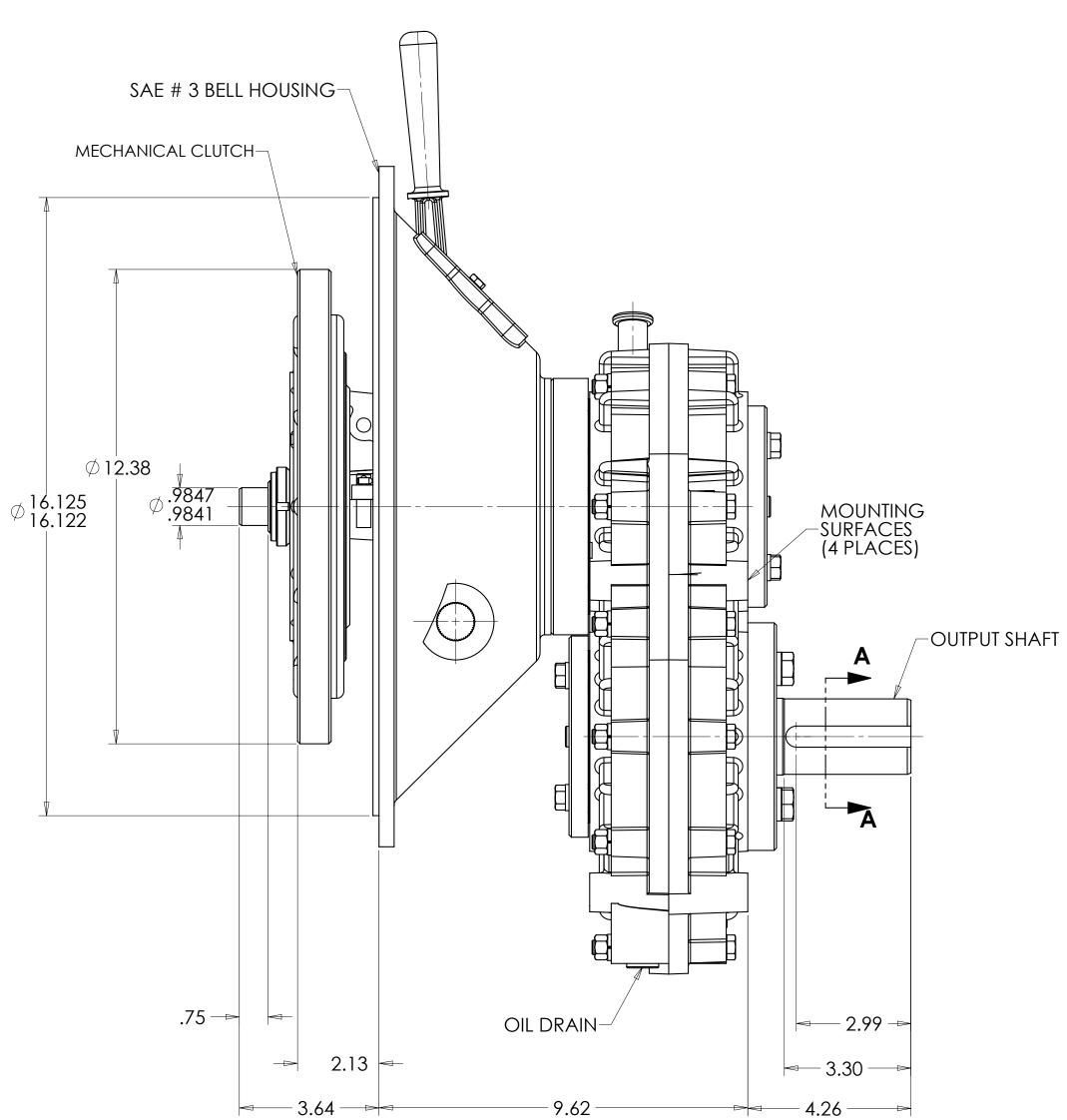
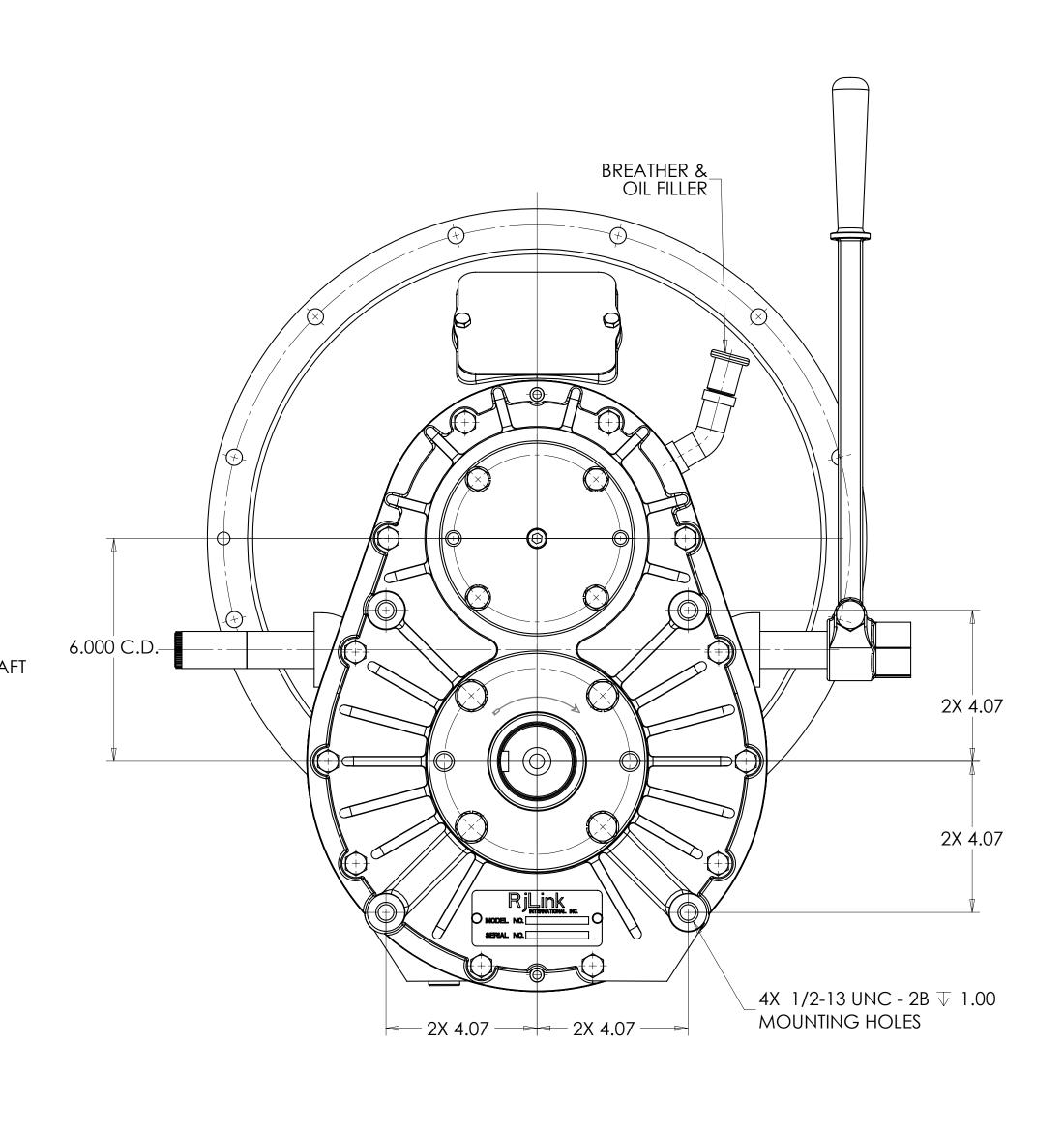
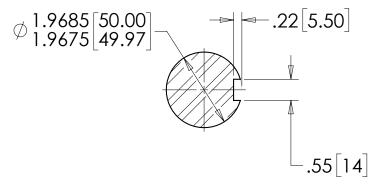


D







SECTION A-A

GEARBOX DATA:

-INPUT:
POWER: 60 HP
SPEED: 2300 RPM.
-RATIO: 2.71:1
-ROTATION: ANTI- ENGINE.
-LUBRICATION TYPE: BATH.
-SUMP CAPACITY: 1.5 QT APPR.
-SURFACE FINISH: CASE- NATURAL ALUMINUM.
-APP. WEIGHT: 140 lbs W/O OIL.

	INTERNAT	n I		Inter kford,	nationa IL 61109, U	al, Inc. SA	THIRD ANGLE	PROJE
confident that it shall be approximately the contraction of the contraction of the confidence of the c	dential use shall not I be returr	e only in o oe used i ned upon	operty of RJ Link In consideration of th in any way detrime request, and it sho directly without the	e loan o ental to tl all not be	this drawing, ne interest of F reproduced,	recipient pro RJ Link Intern copied, loa	omises and o ational, Inc. ned or othe	agre , the rwise
ROTATII RESPON	NG SYSTEA NSIBILITY O	NS. IT IS TH F THE EQ		GEARBOX REDUCER 2.71:				
THAT NO DAMAGING CRITICALS FALL IN THE OPERATING RANGE OF THE SYSTEM.				DWG SIZE	DWG No.	271001		
DRAWN	MMM	DATE	9/20/2016	20115	•	_,		
CHECKED	JO	DATE	9/20/2016	SCALE	PART FILE		SHEET 1 OF 1	REV
ENG APP		DATE		1:2.5			STILLT TOT T	\ \P